

GENERAL NOTES:

A. SITE UTILITY SCOPE TO BE COORDINATED WITH VERMONT ELECTRIC COOPERATIVE.

B. BRANCH CIRCUIT HOMERUNS SHALL BE SIZED TO LIMIT VOLTAGE DROP TO 3% MAXIMUM. USE #8 IN 2" PVC CONDUIT MINIMUM.

C. REFER TO GROUNDING DIAGRAM 1/E601 FOR GROUNDING REQUIREMENTS.

D. COORDINATE TELECOMMUNICATIONS AND TV SITE CONDUIT REQUIREMENTS WITH OWNER AND UTILITY. PROVIDE ALL REQUIRED SPLICES, PULLBOXES AND CABLE LENGTHS IN ACCORDANCE WITH UTILITY'S STANDARDS.

H. CONDUIT ROUTES AS SHOWN ARE DIAGRAMMATIC IN NATURE. FIELD VERIFY ACTUAL CONDUIT ROUTES PRIOR TO INSTALLING CONDUIT PROVIDE PULL-BOXES FOR SITE CABLING AS REQUIRED, BUT NOT TO EXCEED MORE THAN 200' BETWEEN BOXES.

KEYNOTES:

24"W x 36"D x 24"T IN-

GRADE POLYMER

CONCRETE COMMUNICATIONS

24"W x 36"D x 24"T IN-

CONCRETE POWER

GRADE POLYMER

VAULT

VAULT

1. CONDUITS FOR PHOTOVOLTAIC SYSTEM CONTINUE ON TO PHOTOVOLTAIC INVERTER. SEE SHEET C412 FOR LOCATION OF INVERTER.

 $\overline{1}$

2. APPROXIMATE LOCATION OF PROPOSED TEMPORARY UTILITY POLE.

3. PROVIDE (1) 2" CONDUIT EXTENDED TO COMMUNICATIONS VAULT FOR FUTURE OWNER PROVIDED CASWELL STREET BRIDGE LED SIGNAGE AND CONTROL CABLING. COORDINATE WITH CIVIL FOR MORE INFORMATION.

4. PROVIDE (1) 2" CONDUIT EXTENDED TO POWER VAULT FOR FUTURE OWNER PROVIDED CASWELL STREET BRIDGE LED SIGNAGE POWER WIRING. COORDINATE WITH CIVIL FOR MORE INFORMATION.

5. PROVIDE TEMPORARY MAST ATTACHMENT TO EXISTING BUILDING FOR TEMPORARY UTILITY CONNECTION. PROVIDE 2" PVC FROM TEMPORARY MAST TO EXISTING BOILER ROOM.



ARCHITECT HAMMEL, GREEN AND ABRAHAMSON, INC. 420 NORTH 5TH STREET, SUITE 100 MINNEAPOLIS, MN 55401-2338 (612) 758-4000

CIVIL ENGINEER HAMMEL, GREEN AND ABRAHAMSON, INC. 420 NORTH 5TH STREET, SUITE 100 MINNEAPOLIS, MN 55401-2338 (612) 758-4000

LANDSCAPE ARCHITECT HAMMEL, GREEN AND ABRAHAMSON, INC. 420 NORTH 5TH STREET, SUITE 100 MINNEAPOLIS, MN 55401-2338

(612) 758-4000 STRUCTURAL ENGINEER HAMMEL, GREEN AND ABRAHAMSON, INC. 420 NORTH 5TH STREET, SUITE 100 MINNEAPOLIS, MN 55401-2338 (612) 758-4000

MEP ENGINEER HAMMEL, GREEN AND ABRAHAMSON, INC. 420 NORTH 5TH STREET, SUITE 100 MINNEAPOLIS, MN 55401-2338 (612) 758-4000

GS &

General Services Administration Public Buildings Service New England Region Design and Construction Division T.P O'Neil FOB 10 Causeway St., 11th Floor

Boston, MA 02222-1077 **PROJECT INFORMATION**

BUILDING NAME DERBY LINE I-91 LPOE

ADDRESS INTERSTATE 91 DERBY LINE, VT

MAIN PORT BUILDING NO. VT0861BD

COMMERCIAL BUILDING NO. VT0863BD

PROJECT TITLE DERBY LINE LPOE PORT REFRESH

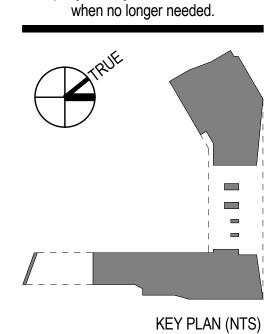
GSA PROJECT NO. NVT00253

CONTRACT INFORMATION


<u>A/E CONTRACT NO.</u> GS-07P-09-HH-D-0028

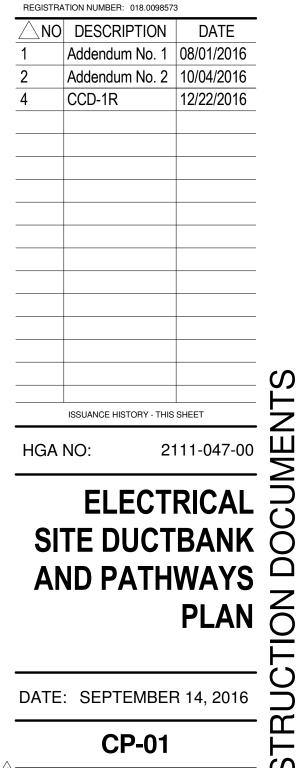
TASK ORDER NO. GS-P-01-14-BZ-5002

SENSITIVE BUT UNCLASSIFIED (SBU) PROPERTY OF THE UNITED STATES GOVERNMENT FOR OFFICIAL USE ONLY Do not remove this notice. Properly destroy or return documents



Scale: 1/16" = 1'-0" 0' 8' 16' 32' FULL SIZE SHEET: 48" X 36"





E030 5

© COPYRIGHT HAMMEL, GREEN AND ABRAHAMSON, INC.